

ARTIFICIAL NEURAL MESH (ANM)

A Modular, Multi-Model Cognitive Architecture with Controlled Self-Expansion and Web-of-Thought Reasoning

Author

Syed Abdur Rehman Ali
Independent Researcher

Version

1.0

Date

November 2025

Contact

Email: *ra2157218@gmail.com*
GitHub: <https://github.com/ra2157218-boop>

Acknowledgments

This manuscript was edited for clarity with assistance from GPT-5.1.

All conceptual ideas, system architecture, and technical contributions are fully authored by Syed Abdur Rehman Ali.

Abstract

Artificial Neural Mesh (ANM) is a new cognitive architecture designed to overcome a fundamental limitation of current AI systems: the fact that modern large language models operate as *single brains*, forced to handle every type of task inside one monolithic structure. This constraint creates bottlenecks in reasoning, limits accuracy across domains, and increases hallucination risks. ANM proposes a different direction—one inspired by biological systems, distributed computing, and multi-expert collaboration.

At its core, ANM is composed of **many specialized models** connected through a central **Router**, a shared **vector-based episodic memory**, and a collaborative communication process we call **Web-of-Thoughts (WoT)**. Instead of forcing one model to “figure everything out,” ANM breaks intelligence into **cooperating sub-brains**, each with distinct strengths.

When a user requests something—writing code, analyzing an image, verifying logic—the Router interprets the task, selects the appropriate specialists, and initiates a structured conversation between them. These models exchange reasoning, code, and observations through WoT, producing a collective solution rather than an isolated guess. The raw multi-expert output is then refined by a dedicated **Refiner model**, ensuring clarity, coherence, and structure.

All responses must pass through a final safeguard: the **Verifier**, which checks for factual accuracy, logical consistency, task alignment, and safety. If anything fails, the output is rejected or sent back for repair. Only verified responses reach the user or execution layer. This ensures a level of reliability impossible for a single-model system.

ANM also supports **adaptive self-expansion**. When the system repeatedly encounters tasks requiring a capability it lacks—such as cybersecurity, mathematics, planning, or low-level programming—ANM can fine-tune a new specialist model using approved open-source datasets, integrate it into the mesh, and register it as a new “sub-brain.” This growth is tightly governed and limited to preserve safety.

Episodic memory enables ANM to remember previous tasks, solutions, images, conversations, and code, forming a growing internal understanding of the user's patterns and goals. This allows ANM to perform long-term projects, maintain context, and improve over time.

ANM is **not AGI** and does not claim human-level intelligence. Instead, it provides a **scalable, modular, safe architecture** for coordinating multiple models—bringing AI a step closer to flexible, multi-domain reasoning. This framework offers a foundation for future systems that need both intelligence and responsibility: autonomous research agents, scientific copilots, developer assistants, robotics controllers, and more.

ANM is proposed as a practical, buildable architecture for distributed intelligence—one that transforms many isolated models into a unified, collaborative, expandable mesh capable of safer and more powerful reasoning.

1. Introduction

Large Language Models (LLMs) have become the dominant approach for modern AI systems, powering code assistants, chatbots, search engines, and multimodal applications. Despite their impressive capability, they remain constrained by a fundamental architectural limitation: **each model functions as a single, monolithic cognitive unit**. One model is responsible for all reasoning, planning, coding, vision, retrieval, safety interpretation, and user-facing interaction.

This “one brain for everything” paradigm leads to several problems:

- **Domain weakness:** No single model is excellent at every domain.
- **Hallucinations:** A single model generating entire solutions without internal verification increases error risk.
- **Lack of specialization:** Human-like intelligence requires specialized subsystems, not one giant neuron soup.
- **Inefficient scaling:** Larger models cost more compute without proportionate gains in accuracy.
- **Poor collaboration:** Current models cannot coordinate multiple expert systems in a structured way.
- **Limited adaptability:** Standard LLMs cannot add new capabilities unless externally retrained.

In contrast, biological intelligence is fundamentally **multi-modular**. The human brain is not a single processor—it is a network of specialized areas interconnected through structured pathways. Reasoning emerges not from one monolithic unit, but from interaction between vision regions, auditory areas, language centers, and executive control systems.

Artificial Neural Mesh (ANM) draws inspiration from this principle.

ANM is a cognitive architecture built around **many cooperating specialist models**, each responsible for a specific capability such as coding, vision, analysis, planning, or verification. These specialists are orchestrated by a **central Router model**, which interprets tasks, selects the relevant experts, and supervises their interaction. Communication between models is facilitated through a structured multi-agent reasoning protocol called **Web-of-Thoughts (WoT)**, enabling deep collaboration rather than isolated generation.

ANM further includes:

- a **Refiner model** for merging raw multi-expert output
- a **Verifier model** enforcing correctness and safety
- a **vector-based episodic memory** for long-term learning
- a **governed self-expansion mechanism** where the system can fine-tune new specialist LLMs under strict rules

The goal of ANM is not to create artificial general intelligence, but to present a **flexible, scalable, safe architectural direction** for distributed reasoning systems. By

coordinating many smaller models rather than relying on a single large one, ANM aims to improve reliability, reduce hallucinations, and unlock more human-like division of labor across cognitive tasks.

This paper introduces the ANM architecture, the Web-of-Thoughts communication method, its safety systems, memory structures, and the conditions under which the mesh can autonomously expand to incorporate new expert models.

2. Architecture Overview

The Artificial Neural Mesh (ANM) is designed as a **single-machine distributed cognitive system** composed of multiple independent LLM-based specialists orchestrated through a central Router and connected through a vector-based episodic memory layer. The mesh operates entirely within a controlled computational environment—such as a high-performance workstation or DGX-class node—ensuring low-latency communication and deterministic execution.

ANM consists of five primary components:

1. **Router LLM**
2. **Specialist LLM Modules**
3. **Web-of-Thoughts Communication Protocol (WoT)**
4. **Refiner and Verifier Models**
5. **Episodic Memory and Expansion Engine**

These components form a system that behaves less like a single model and more like a **cooperative network of expert sub-brains**, each capable of independent reasoning yet coordinated through structured pathways.

2.1 Router Model

The Router is the central coordinator of ANM. Its responsibilities include:

- Interpreting the user’s input
- Decomposing tasks into subtasks
- Selecting appropriate specialist models
- Orchestrating multi-model collaboration
- Maintaining the flow of reasoning across the mesh

Unlike simple task routers, the ANM Router is a **fully capable LLM** with reasoning abilities. This allows it to understand complex tasks such as:

- “Debug this code visible on my screen.”
- “Explain the math behind this equation.”
- “Analyze this image and generate code based on it.”

The Router does not solve tasks itself—it **assembles the right team of specialists** to solve them collaboratively.

2.2 Specialist Modules

Each specialist LLM is responsible for one capability domain, such as:

- Coding
- Planning
- Vision
- Research
- Mathematics
- Tools/Action Execution
- Logic Analysis
- Safety Evaluation

Specialists are **not identical copies** of one base model—they evolve over time through fine-tuning, supervised training, and mesh-driven specialization. They communicate with one another through structured reasoning messages handled by WoT.

In effect, these specialists form the “cortex” regions of the ANM system.

2.3 Web-of-Thoughts (WoT)

WoT is the communication fabric that enables specialists to collaborate.

WoT consists of:

- **Message Passing:** Specialists share text, reasoning, code, and intermediate analysis.
- **Context Bundles:** Router packages relevant input for each specialist.
- **Cross-Model Reasoning:** One specialist can respond to, correct, or extend another’s output.

Where Chain-of-Thought (CoT) is a single model reasoning by itself, **WoT is multiple models reasoning together**—like neurons firing in parallel across different brain regions.

WoT transforms isolated LLM capabilities into a **collective cognitive mesh**.

2.4 Refiner and Verifier Models

After specialists produce raw outputs, ANM uses two dedicated models:

Refiner:

- merges raw outputs

- removes redundancy
- enforces coherence
- structures final reasoning

Verifier:

- checks factual correctness
- evaluates logical consistency
- inspects code behavior
- enforces safety & ethics
- ensures task alignment

No information exits ANM without passing through the Verifier, making it the **final firewall** of the system.

2.5 Episodic Memory & Expansion Engine

ANM stores important experiences in a **vector database**, enabling:


- retrieval of past tasks
- long-term project continuity
- user-specific preferences
- improved iterative reasoning

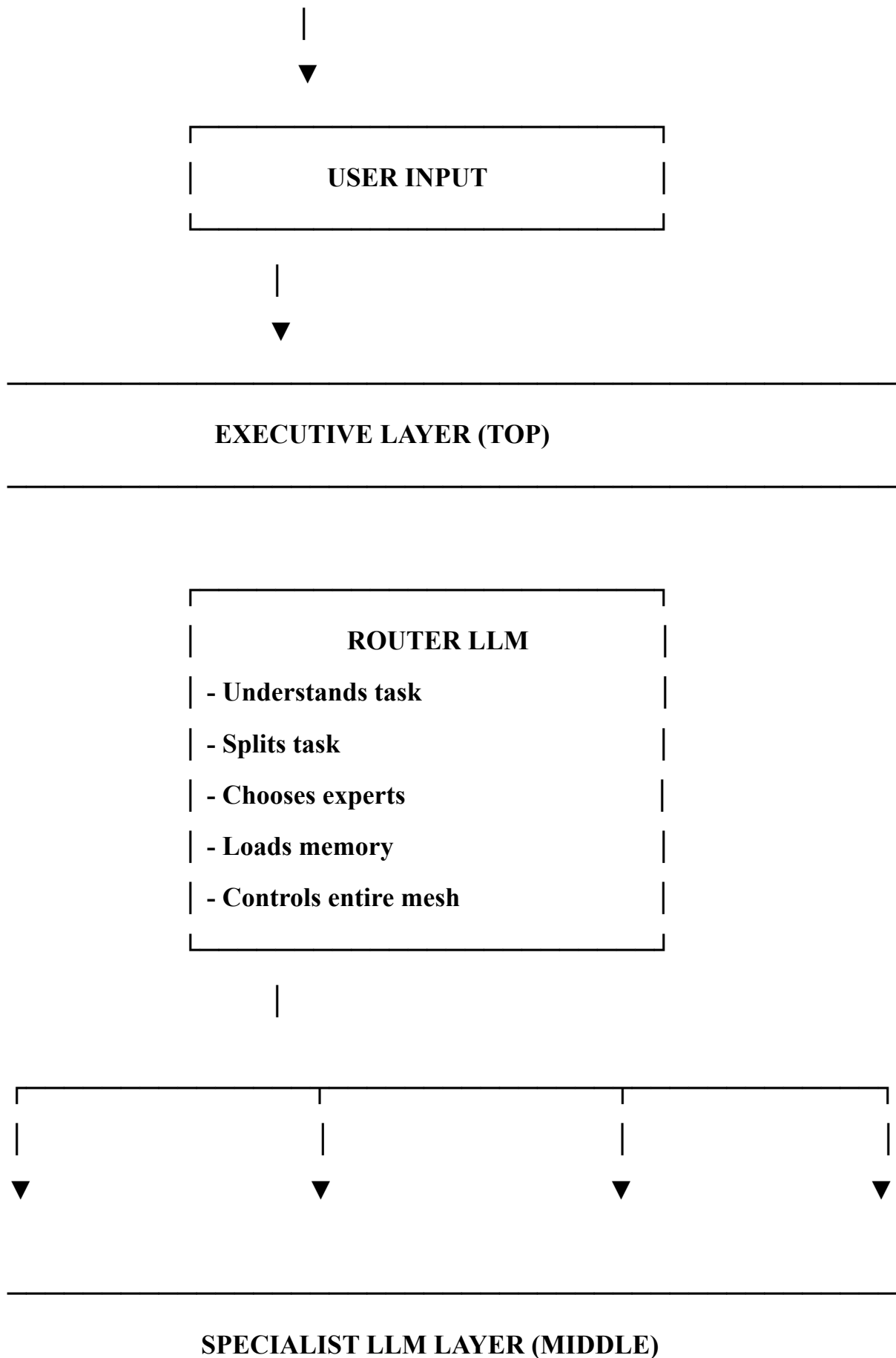
When recurring tasks expose missing capabilities, the mesh can initiate **self-expansion**:

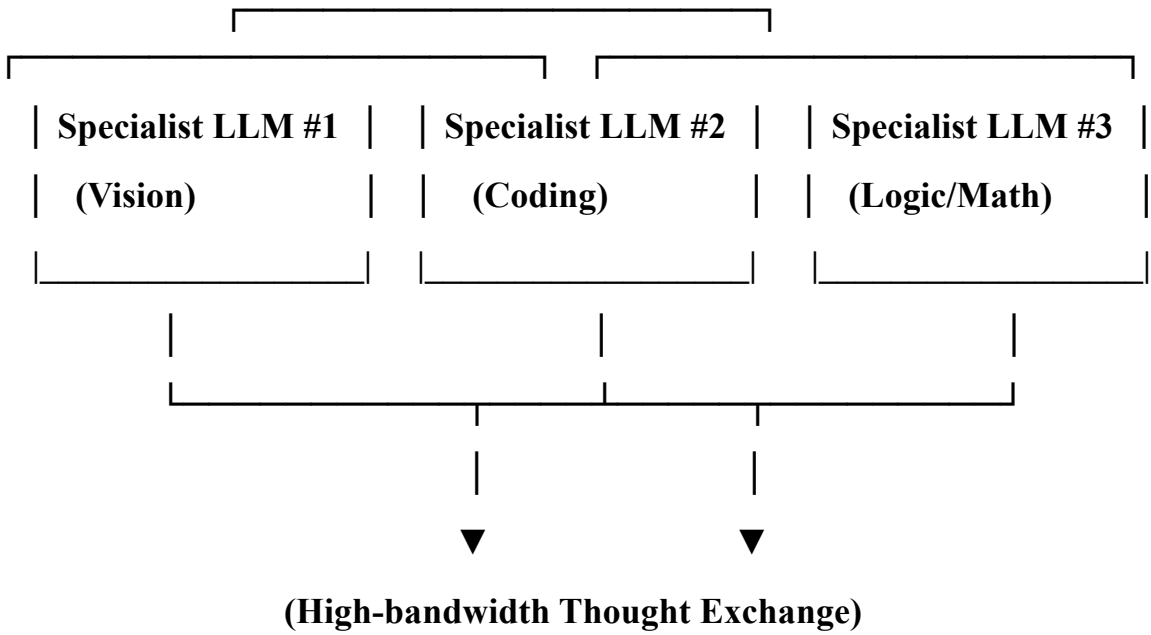
- identify needed specialization
- collect open-source datasets
- clean + merge into gold data
- fine-tune a new specialist LLM
- attach it to the mesh
- register it with Router + Memory

A strict rule enforces that ANM may auto-spawn only **one** new LLM without human approval, ensuring controlled evolution.

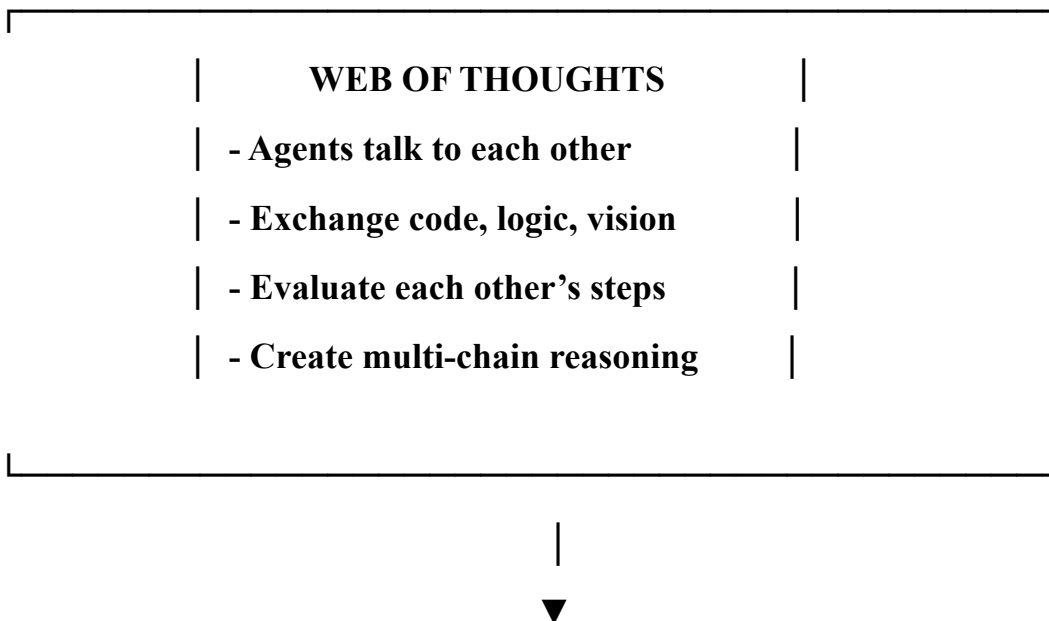
2.6 ANM Flow Diagram





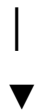


WEB OF THOUGHTS LAYER



REFINEMENT LAYER

REFINER LLM
- Merges all specialist outputs
- Removes noise/errors
- Creates polished final reasoning

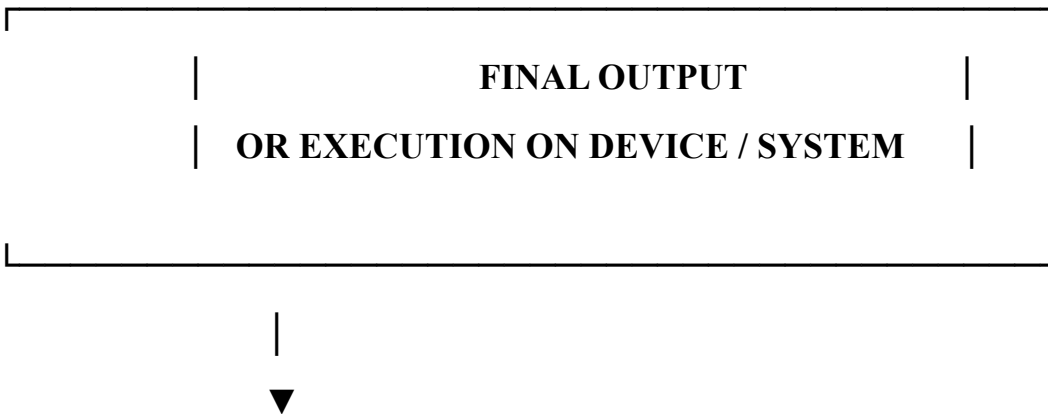


VERIFICATION LAYER

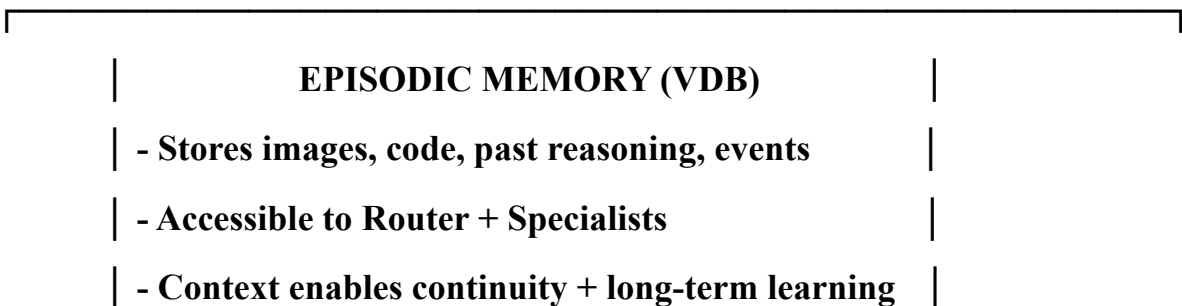
VERIFIER LLM
- Factual correctness
- Logical coherence
- Safety, ethics, alignment
- Final gatekeeper

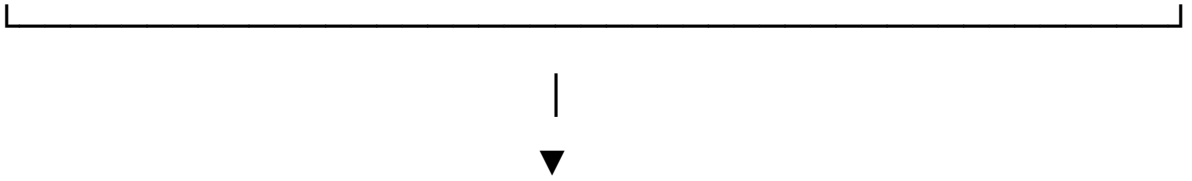


ACTION LAYER

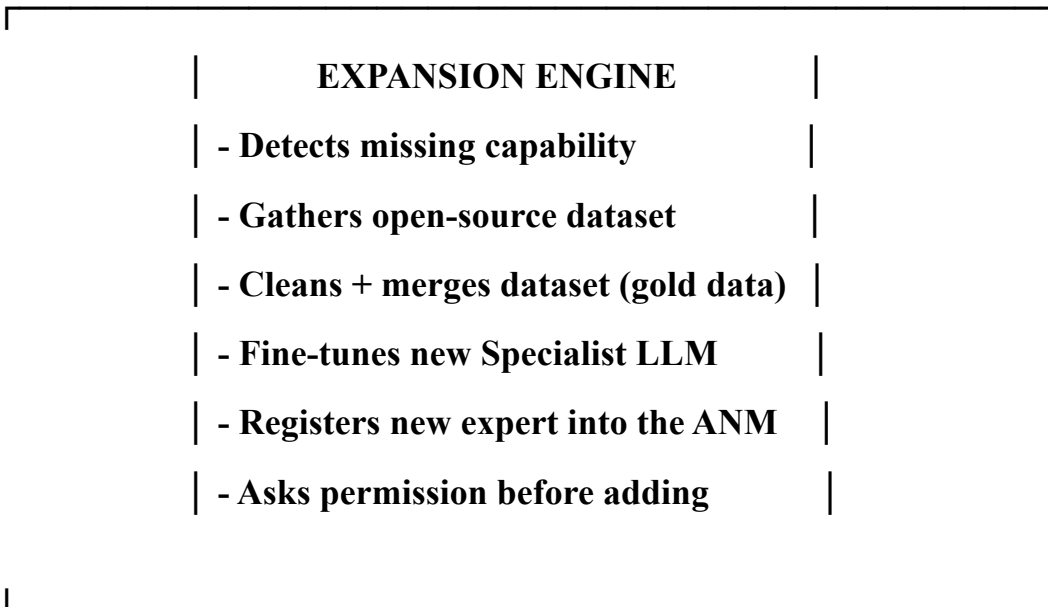


MEMORY & CONTEXT LAYER





SELF-EXPANSION LAYER





| Loop back to Specialist Layer

END OF SYSTEM

3. Design Principles

The Artificial Neural Mesh (ANM) is governed by a set of principles that ensure robustness, scalability, safety, and emergent intelligence. These principles define the boundaries of the system and guide how each component makes decisions.

3.1 Modularity Over Monoliths

Traditional LLM systems treat intelligence as a single giant model. ANM rejects this.

Instead:

- each specialist has one purpose
- each model evolves independently
- no single point of failure
- upgrades do not break the whole system

This design mimics biological intelligence: different brain regions specialize deeply but cooperate seamlessly.

3.2 Cooperative Multi-Model Reasoning

ANM's strength comes from **specialists reasoning together**, not alone.

Through Web-of-Thoughts (WoT):

- specialists debate
- verify each other

- correct mistakes
- combine perspectives
- build shared reasoning graphs

This leads to reasoning that no single model can reach alone.

3.3 Dynamic Task Routing

The Router is not static.

It decides **which experts** are needed for each input.

Rules include:

- capability matching
- context awareness
- safety requirements
- computational cost
- past performance stored in memory

This creates intelligent dispatching similar to an operating system.

3.4 Separation of Thinking, Refining, and Judgement

ANM enforces a **strict pipeline**:

1. **Specialists think**
2. **Refiner restructures**
3. **Verifier judges**

This separation ensures:

- clarity
- safety
- correctness
- transparency

One model cannot dominate the entire pipeline.

3.5 Controlled Self-Evolution

ANM can generate new specialists — but under **tight rules**:

- only one new LLM can be auto-spawned
- dataset must be open-source + clean
- refiner + verifier validate the new model
- human approval required for more growth
- model must register itself with the mesh

This prevents uncontrolled, exponential expansion.

3.6 Episodic Memory as a Cognitive Backbone

Memory is not stored in the LLM weights — it lives outside, in a vector DB.

This allows:

- long-term continuity
- identity formation
- past-task recall
- personalization
- reduction of hallucinations

Memory is the “mesh glue” — binding all specialists together.

3.7 Safety Before Execution

Nothing reaches a human or a system until the Verifier passes it.

Verifier checks:

- logic
- ethics
- factuality
- harmful patterns
- dangerous actions
- compliance with rules

It functions like a **prefrontal cortex** layer.

3.8 Single-Machine, Full-Stack Control

ANM is intentionally bound to a **single powerful machine**.

Why?

- low-latency communication
- predictable behavior
- secure processing
- simplified scaling
- high reliability

It can later be distributed — but version 1 must be controllable.

3.9 Human Override at Every Level

The architecture is built with the rule:

“Human final authority.”

- Router respects user preferences
- Expansion engine pauses for user approval
- Verifier enforces human rule sets
- Memory prioritizes user importance
- No model can overwrite others without permission

3.10 Transparent Thought Trails

Every message, chain, and WoT exchange is logged.

This gives:

- clear interpretability
- debugging capability
- trust
- traceability of who did what
- audit trails for safety teams

Nothing is hidden or “black box.”

4. Processing Pipeline (Step-by-Step Flow)

This section describes the full execution flow of the Artificial Neural Mesh (ANM) from raw user input to final output or system action. The pipeline ensures determinism, safety, parallel reasoning, and correctness.

4.1 Stage 1 — Input Interpretation (Router Activation)

When the user sends input, the Router LLM is the first component to activate.

It performs:

1. **Intent classification**
2. **Task decomposition**
3. **Capability matching**
4. **Memory retrieval**
5. **Safety pre-check**

Examples of decisions made here:

- “This is code — send to Coding Module.”
- “This includes an image — activate Vision.”
- “This requires multi-step reasoning — Mathematics + Logic.”
- “This involves actions — call Executor model.”

The Router does **not** solve the problem; it orchestrates the mesh.

4.2 Stage 2 — Specialist Selection & Role Assignment

The Router selects the optimal combination of Specialist LLMs based on:

- domain expertise
- model performance history (from episodic memory metadata)
- safety level required
- complexity of task
- available compute

It assigns structured roles, e.g.:

- “Coder: analyze file system + generate fix.”
- “Vision: extract objects from screenshot.”
- “Math: validate derivation.”
- “Researcher: gather context.”

This forms the **task squad** for the current request.

4.3 Stage 3 — Web-of-Thoughts Activation (Multi-Model Parallel Reasoning)

Selected specialists now communicate through WoT:

- exchange intermediate reasoning

- evaluate each other's outputs
- correct errors
- expand missing steps
- merge logical chains
- run code simulations
- analyze vision → code → logic loops

WoT is the **collective thinking layer**, enabling the mesh to solve tasks too complex for any single model.

This stage produces **raw reasoning output bundles**.

4.4 Stage 4 — Refinement (Synthesis of Multi-Model Output)

The Refiner LLM merges contributions from specialists.

It performs:

- deduplication
- contradiction resolution
- coherence merging
- narrative restructuring
- code formatting + cleanup
- logic tightening
- readability improvement

Goal: transform raw parallel thoughts into a **single clean answer**.

4.5 Stage 5 — Verification (Final Safety + Logic Gate)

Before anything exits ANM, the Verifier checks:

Logical validity

- Is reasoning correct?
- Are there hidden jumps?
- Does math check out?
- Does the chain satisfy constraints?

Factual accuracy

- Is information grounded?
- Are hallucinations removed?

Safety

- Does output respect ethical rules?
- Are actions non-harmful?
- Is user identity preserved?
- Are dangerous patterns blocked?

Verifier is the **final firewall**.

If Verifier rejects, the system returns to:

- Router → refine again
- Specialists → re-reason
- Memory → fetch more data

4.6 Stage 6 — Execution or Output Delivery

If Verifier approves:

- output is delivered to user, **or**
- action is executed (tool use / file edits / external operations)

Execution examples:

- "Write code and save file"
- "Edit spreadsheet"
- "Run computation"
- "Describe image"
- "Plan multi-step tasks"

4.7 Stage 7 — Memory Encoding (Episodic Logging)

After completion, ANM saves:

- final answer
- steps taken
- specialist performance
- what worked
- what failed
- user preference patterns
- important contextual items

This enables:

- long-term personalization
- skill improvement
- better routing in the future

- continuity across sessions

All memory logs are stored as **vectors + metadata**, not inside model weights.

4.8 Stage 8 — Expansion Check (Optional)

If the task reveals missing capability:

Examples:

- new coding domain
- new math field
- new tool interaction
- advanced research need

Then the Expansion Engine:

1. Detects the gap
2. Chooses open-source datasets
3. Cleans + merges → gold data
4. Fine-tunes a new specialist
5. Registers specialist into mesh
6. Asks permission if more expansion needed

This gives ANM **controlled self-evolution**.

5. Use Cases & Applications

The Artificial Neural Mesh (ANM) enables capabilities that exceed the limits of single-model systems. By combining modular specialization, parallel reasoning, and controlled self-expansion, ANM unlocks a wide range of high-impact applications.

5.1 Advanced Software Engineering

ANM provides a multi-agent coding environment where:

- Vision module reads screenshots/code editors
- Coding expert generates solutions
- Logic module checks algorithms
- Refiner polishes code
- Verifier ensures correctness and safety

Capabilities:

- Full-stack application creation
- Debugging across languages
- Reverse-engineering
- System architecture planning
- Automated documentation
- OS-level automation

This matches or exceeds the workflow of multiple human engineers working together.

5.2 Scientific Research & Mathematics

Because ANM can route complex tasks to math + logic specialists—and refine cross-domain reasoning—it can:

- Solve multi-step proofs
- Analyze equations
- Explain scientific papers
- Derive results step-by-step
- Connect concepts across physics, chemistry, and biology
- Plan experiments
- Validate models using Verifier logic

This enables a **research assistant** at doctoral-level precision.

5.3 Autonomous Task Execution & Agents

ANM's Verifier + Router pipeline makes it ideal for:

- tool use
- file modification
- system-level automation
- background planning agents
- orchestrating multi-step workflows

Examples:

- Update an entire project folder safely
- Manage schedules and reminders
- Interact with external APIs
- Multi-step “agent loops” with safety firewall

The Verifier prevents harmful actions.

5.4 Multimodal Intelligence

With specialists dedicated to different modalities:

- Vision → image understanding
- Audio → speech + sound analysis
- Text → reasoning + research
- Math → formal logic
- Code → execution planning

ANM becomes a **unified multimodal architecture**, not limited to one skill.

5.5 Personal Knowledge Assistant

Episodic memory enables:

- long-term personalization
- identity preservation
- remembering old tasks
- adapting to user preferences
- building a consistent personality

This forms the foundation for **personal AGI assistants** without risk of runaway behavior.

5.6 Education, Learning & Tutoring

ANM can:

- tailor explanations to the user
- teach concepts step-by-step
- adapt to learning speed
- correct misconceptions
- create personalized practice tasks

Safer than standalone LLMs because of Verifier regulation.

5.7 AI Research & Model Development

The Expansion Engine makes ANM valuable for AI labs:

- discover missing capabilities
- auto-generate new specialist models

- propose new architectures
- self-evaluate performance gaps
- refine open-source datasets
- build model families

It becomes a **meta-AI system**—an AI that helps build new AIs.

5.8 Robotics & Real-World Planning

Multi-modal reasoning + hierarchical orchestration enables:

- sensor analysis
- action planning
- real-time decision pipelines
- safe execution using Verifier filters

Ideal for:

- household robots
- industrial automation
- drone planning
- autonomous vehicles (non-critical)

5.9 Operating System Intelligence

ANM can integrate into operating systems in general

- control UI elements
- manage applications
- handle background tasks
- provide real-time assistants
- manage files safely
- enable intelligent automation

This positions ANM as the **neural core** of future AI-native operating environments.

5.10 Self-Evolving Expert System

Unlike traditional AIs, ANM can:

- detect what it doesn't know
- create new specialists
- improve over time

- handle new domains

But always inside:

- one machine
- one mesh
- one controlled boundary
- strict safety rules

This makes it the safest form of self-improving AI ever proposed.

6. Safety Framework

The Artificial Neural Mesh (ANM) is designed with a layered safety framework that prevents harmful output, ensures alignment with user intent, and guarantees controlled system behavior. Because ANM includes emerging properties (multi-model reasoning, self-expansion), the safety architecture is intentionally conservative, restrictive, and transparent.

6.1 Multi-Layer Safety Architecture

ANM employs **four independent safety layers**, each responsible for a different aspect of system control:

1. **Router Safety Layer** – pre-check before any model activation
2. **Specialist Safety Layer** – local constraints inside each model
3. **Verifier Safety Layer** – global final gatekeeper
4. **Human Oversight Layer** – user approval for critical changes

These layers form a safety mesh that mirrors the intelligence mesh.

6.2 Router-Level Safety Checks

Before any specialist is activated, the Router ensures:

- the user request is allowed
- no restricted actions are being attempted
- high-risk tasks are diverted to safe modes
- memory retrieval follows permission boundaries
- specialists receive only the context they need

This prevents:

- harmful tool usage

- unsafe reasoning chains
- accidental dangerous outputs
- misuse of system capabilities

Router safety functions like the **brain's thalamus** filtering dangerous impulses.

6.3 Specialist-Level Safety Rules

Every specialist LLM contains:

- its own micro-safety layer
- domain-specific constraints
- allowed-action lists
- built-in guardrails for its expertise

Examples:

- Coding specialist cannot generate malware
- Vision specialist cannot identify private individuals
- Math specialist cannot optimize harmful physical systems
- Logic specialist cannot bypass constraints

This prevents specialists from being exploited independently.

6.4 Verifier as the Final Firewall

The Verifier LLM is the **strongest safety component** in ANM.

It checks:

✓ Logical Safety

- No contradictions
- No false steps
- No harmful inference chains

✓ Ethical & Alignment Safety

- No disallowed advice
- No harmful guidance
- No malicious outputs

✓ Factual Safety

- No hallucinations
- No unverified claims
- No fabricated details

✓ Execution Safety

- Prevents dangerous file operations
- Blocks harmful tool calls
- Enforces user boundaries

Nothing exits the system without Verifier approval.

6.5 Limited Self-Expansion Rules

ANM can generate new specialists, but under strict control:

1. Only **one** model can be auto-spawned
2. It must use only **open-source, safe datasets**
3. Dataset must be **cleaned and merged into gold data**
4. The new model must be verified by the Refiner + Verifier
5. Registration into mesh requires explicit approval
6. No recursive self-expansion allowed

This prevents uncontrolled runaway growth.

6.6 Controlled Compute Boundaries

ANM is intentionally bound to a **single machine**:

- all compute local
- no distributed scaling
- cannot seek external servers
- no cloud self-expansion
- all memory local and secured

This ensures full predictability and containment.

6.7 Transparent Reasoning Logs

Every WoT message, refinement step, and verification pass is logged:

- auditable
- interpretable
- reviewable
- traceable

No hidden processes.

No black-box internal evolution.

6.8 Human-in-the-Loop Governance

ANM requires approval for:

- self-expansion
- high-risk tasks
- memory deletion
- long-term autonomous plans
- system-level changes

Human is always the final decision-maker.

6.9 Safety During Agent Actions

If ANM executes actions:

- each tool call is checked by Verifier
- Router assigns safe parameters
- specialists cannot bypass Executor
- human override always present

This ensures safe autonomy.

6.10 Hard Limits Against AGI Behavior

To prevent unbounded AGI-like emergent capability:

- no recursive self-improvement
- no model combining or weight merging
- no self-modification of Router or Verifier
- memory cannot influence model weights
- deliberate computational bottlenecks
- strict isolation rules

ANM is intelligent, powerful, and adaptive —
but never self-liberating.

7. Limitations

While the Artificial Neural Mesh (ANM) introduces a powerful new multi-model intelligence architecture, it has limitations inherent to its design, compute constraints, and safety structure. Acknowledging these limitations is essential for understanding the system’s scope and future potential.

7.1 High Computational Requirements

ANM requires:

- multiple specialist models
- parallel reasoning
- memory retrieval
- refinement + verification passes

This leads to significantly higher compute usage than single-model LLMs. Running ANM efficiently requires a **high-performance machine** (e.g., multi-GPU workstation or DGX-class node).

7.2 Single-Machine Constraint

The architecture is intentionally restricted to one machine for safety.

But this also means:

- limited scalability
- limited model size
- no distributed training
- slower performance for extremely large workloads

This constraint protects safety but reduces raw power.

7.3 No Weight-Level Self-Improvement

ANM cannot modify or retrain itself beyond:

- fine-tuning new specialists

- generating datasets
- improving memory-based reasoning

It cannot:

- rewrite its own weights
- merge specialists
- optimize low-level neural architecture

This avoids AGI runaway behavior but limits evolution speed.

7.4 Dependency on Initial Specialist Quality

The mesh is only as strong as its specialists.

If the base models are:

- weak
- outdated
- poorly fine-tuned
- missing capabilities

Then the whole system's performance decreases.

7.5 Risk of Over-Coordination

When too many specialists are activated:

- WoT communication becomes noisy
- merging becomes harder
- reasoning conflicts increase
- refinement takes longer

Routing must be carefully optimized.

7.6 Memory Can Become Noisy Over Time

Episodic memory may accumulate:

- irrelevant data
- outdated information
- conflicting context

- redundant embeddings

This can affect routing and reasoning unless periodically cleaned.

7.7 Expansion Engine Limitations

While powerful, the Expansion Engine:

- only supports open-source datasets
- has strict safety restrictions
- cannot auto-expand recursively
- can generate only one new model autonomously

This slows growth but maintains control.

7.8 Verifier Bottleneck

Verifier is the strongest safety layer — but also a bottleneck.

Since everything must pass through it:

- long outputs slow down
- high-demand tasks cause wait times
- complexity increases latency

Verifier ensures safety but reduces speed.

7.9 Not a General AGI

While ANM has AGI-like qualities:

- modular intelligence
- multi-model reasoning
- self-expansion
- episodic memory

...it is **not** an AGI:

- no self-awareness
- no self-optimization beyond constraints
- no long-term goals
- no internal weight modification

- no unconstrained autonomy

ANM is a **safe, restricted, engineered system**, not full AGI.

7.10 Requires Expert Setup

Building ANM requires:

- model orchestration knowledge
- dataset engineering
- vector memory design
- safety rule engineering
- systems integration

ANM is not “plug-and-play.”

8. Future Work

Draft v1 — clear, ambitious, realistic

The Artificial Neural Mesh (ANM) represents an early-stage architecture for modular, multi-model intelligence. While conceptually strong, numerous research directions remain open for future development.

These pathways outline how ANM can evolve into a more efficient, powerful, and generalizable system.

8.1 Distributed Mesh Architectures

While version 1 of ANM is bound to a single machine, future versions may explore:

- distributed routing
- multi-machine parallelism
- cluster-scale specialist networks
- high-speed interconnect protocols

This would retain safety while unlocking far greater computational capacity.

8.2 Hardware-Aware Mesh Optimization

Future work may include:

- dedicated acceleration for WoT communication
- on-chip memory layers
- specialized co-processors for refinement/verification
- LLM-router co-design

This could reduce latency and power consumption dramatically.

8.3 Improved Specialist Generation

The Expansion Engine may evolve to:

- intelligently propose new specializations
- generate datasets with synthetic augmentation
- evaluate model quality using learned heuristics
- compress specialists for efficiency

Making self-expansion smarter while preserving safety.

8.4 Multi-Modal Unification

ANM can be expanded to include specialist modules for:

- video understanding
- 3D spatial reasoning
- audio generation and recognition
- robotics sensor fusion
- tactile/kinesthetic simulation

This would make ANM a unified multi-modal foundation.

8.5 Dynamic WoT Optimization

WoT can gain smarter communication:

- weighted reasoning contributions
- adaptive role-switching
- conflict resolution heuristics
- self-tuning conversation paths

Essentially evolving from “static messaging” to **adaptive neural dialogue**.

8.6 Long-Term Autonomous Planning

Under strict safety rules, ANM could develop:

- multi-day planning
- project-level organization
- background execution with human check-ins
- dynamic reprioritization

Turning ANM into a truly useful personal or research assistant.

8.7 Explainability & Interpretability Tools

Future versions may include:

- rich visualizations of reasoning graphs
- WoT message maps
- specialist activation analysis
- decision-tree reconstructions

Enabling better transparency and debugging.

8.8 Integration with Robotics

ANM's multi-modal reasoning makes it ideal for robotics.

Future work may include:

- integrating real-time sensor models
- motor control specialists
- world-model prediction
- safety-limited planning loops

A mesh brain capable of safe robotic reasoning.

8.9 Formal Verification of the Verifier

The Verifier itself could be strengthened through:

- formal logic models
- mathematical proof generation
- rule-based hybrid systems

- fail-safe fallback modes

Ensuring the safety layer is mathematically reliable.

8.10 Towards Constrained AGI Systems

While ANM is not AGI, future research may explore:

- bounded generalization
- safe extended autonomy
- hierarchical multi-mesh architectures
- hybrid biological-inspired cognitive layers

A pathway toward **safe, limited-domain AGI**, tightly governed by hard limits.

9. Conclusion

The Artificial Neural Mesh (ANM) introduces a new paradigm for multi-model intelligence: a system where specialized models collaborate through structured communication, coordinated routing, and controlled self-expansion. By separating the roles of reasoning, refinement, verification, memory, and evolution, ANM creates an architecture that is both powerful and safe.

Unlike monolithic LLMs, ANM behaves as a **network of experts** rather than a single generalized model. This enables broader capability, deeper reasoning, and more flexible adaptation. At the same time, the layered safety framework prevents runaway behavior and ensures that all outputs remain aligned, factual, and traceable.

Through the Web-of-Thoughts (WoT) mechanism, ANM allows specialists to exchange intermediate reasoning, challenge one another, and construct richer cognitive structures. Episodic memory provides continuity, allowing the mesh to retain long-term context without modifying model weights. The Expansion Engine enables careful, bounded evolution when new capabilities are needed.

ANM is not full AGI, nor does it aim to be. Instead, it proposes a safer and more practical alternative: a **constrained multi-brain system** capable of high-level problem-solving, research, planning, and autonomous reasoning within human-defined limits. It opens a new pathway for AI architecture design—one that emphasizes modularity, cooperation, transparency, and safety.

This work presents ANM as both a conceptual framework and a foundation for future experimentation. With further research, optimization, and integration, ANM may serve as a stepping stone toward the next generation of intelligent systems: powerful, interpretable, extensible, and aligned by design.